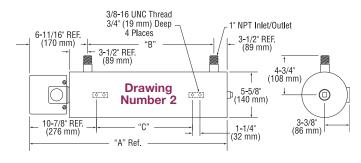
**Tubular Industrial Process** 

**Circulation Heaters** 

## Standard (Non-Stock) Circulation Heaters

Since 1972

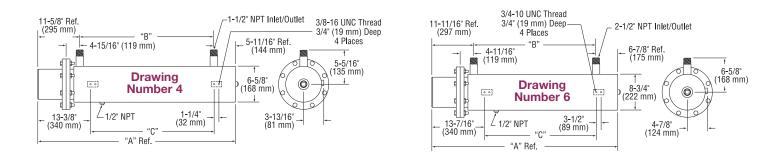


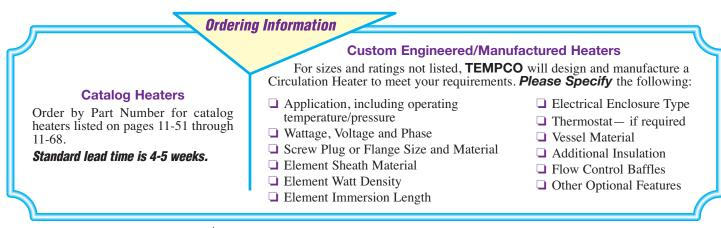
Drawing	"A"		"B"		"C"	
Number	in	mm	in	mm	in	mm
<b>2</b> .1	32-11/16	830	22-1/2	572	16-1/2	419
<b>2</b> .2	42-11/16	1084	32-1/2	826	26-1/2	673
<b>2</b> .3	55-3/16	1402	45	1143	39	991
4.1	37-13/16	960	20-1/2	521	17	432
4.2	48-5/16	1227	31	787	27-1/2	699
4.3	69-5/16	1761	52	1321	48-1/2	1232
<b>4</b> .4	90-5/16	2294	73	1854	69-1/2	1765
<b>6</b> .1	39-1/16	992	20-1/2	521	17	432
<b>6</b> .2	49-9/16	1259	31	787	27-1/2	699
<b>6</b> .3	70-9/16	1792	52	1321	48-1/2	1232
<b>6</b> .4	91-9/16	2326	73	1854	69-1/2	1765

**Dimensional Drawing Number** 



**Note:** Circulation heater mounting lug design and location in the assembly drawings shown are standard. Designs can be modified to fit customer installation. Consult Tempco with your requirements.





MARNING: Cancer and Reproductive Harm - www.P65Warnings.ca.gov.

(800) 323-6859 • Email: sales@tempco.com